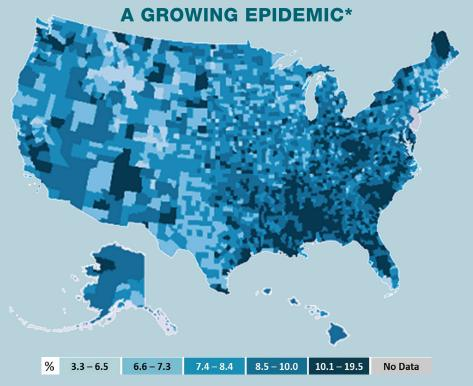
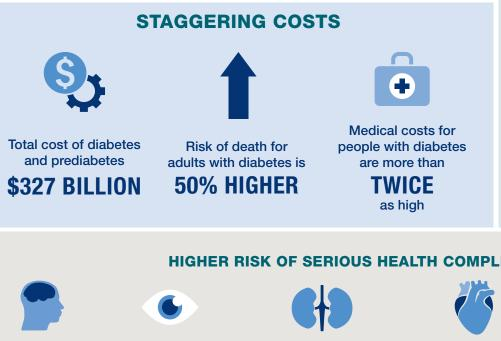

DIABETES IN AMERICA: FACTS AND FIGURES



*In 2019, estimates of diagnosed diabetes in adults varied across US counties, ranging from 4.1% to 17.6%.

Data sources: US Diabetes Surveillance System; Behavioral Risk Factor Surveillance System.







1 out of **5** do not know they have diabetes

MILLION people have prediabetes

DIABETES DISPROPORTIONATELY **IMPACTS MINORITIES**

14.5% American Indians/Alaskan Natives

12.1% African Americans

11.8% **Hispanic Americans**

9.5%

HIGHER RISK OF SERIOUS HEALTH COMPLICATIONS



Blindness





Heart Disease



ENDOCRINE.ORG/DIABETES

